#### TEACHER FEEDBACK ON DESIGN & REVIEW OF SYLLABUS

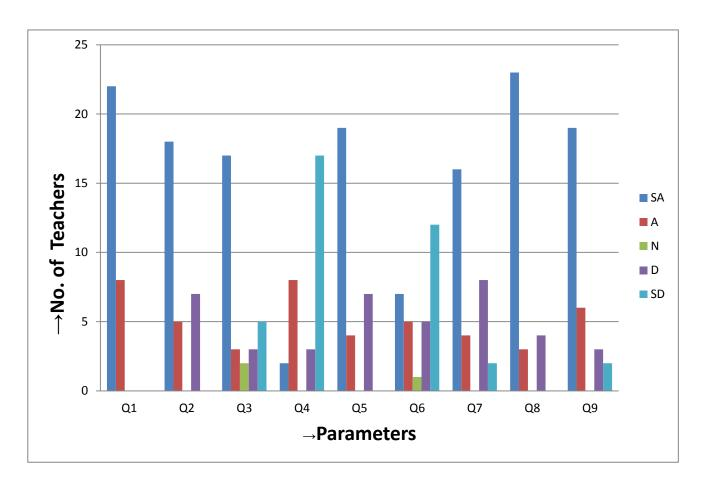
#### Criteria/Parameters.....

- 1. The learning objectives are clear and appropriate to the needs of the students.
- 2. The curriculum provides opportunity for the conducting project related activities and experiential learning.
- 3. The curriculum is balanced with regard to the theoretical and practical knowledge.
- 4. The contents of the curriculum are in tune with the UGC NET/CSIR examination.
- 5. The curriculum development procedure needs improvement.
- 6. The learning outcomes of the curriculum are of global standard.
- 7. The curriculum is well organized and easy to follow.
- 8. It would be easy for a new instructor to teach this course.
- 9. The syllabus achieves the course outcome of each subject.

### Teacher's feedback on design and review of syllabus Analysis (2015 - 16)

				Perce	entage			
S. No.	Parameters	Strongly Agree	Agree	Neutral	Disagree	Strongly Disagree	Total	
1.	The learning objectives are clear and appropriate to the needs of the students.	73.33	26.67	0.00	0.00	0.00	100	
2.	The curriculum provides opportunity for the conducting project related activities and experiential learning.	60.00	16.67	0.00	23.33	0.00	100	
3.	The curriculum is balanced with regard to the theoretical and practical knowledge.	56.67	10.00	6.66	10.00	16.67	100	
4.	The contents of the curriculum are in tune with the UGC – NET/CSIR examination.	06.66	26.67	0.00	10.00	56.67	100	
5.	The curriculum development procedure needs improvement.	63.33	13.33	0.00	23.34	0.00	100	
6.	The learning outcomes of the curriculum are of global standard.	23.33	16.67	3.33	16.67	40.00	100	
7.	The curriculum is well organized and easy to follow.	53.33	13.33	0.00	26.67	06.67	100	
8.	It would be easy for a new instructor to teach this course.	76.67	10.00	0.00	13.33	0.00	100	
9.	The syllabus achieves the course outcome of each subject.	63.33	20.00	0.00	10.00	06.67	100	
	Total	476.65	153.34	9.99	133.34	126.68	900	
	Average (%)	52.96	17.04	1.11	14.82	14.07	100	

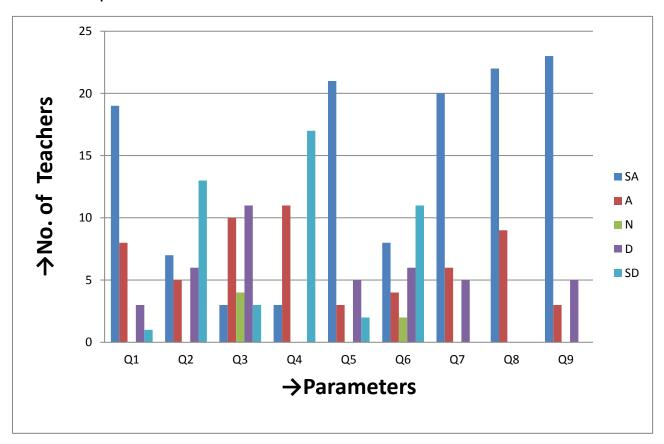
### Teacher's feedback on design and review of syllabus Analysis (2015 - 16)



### Teacher's feedback on design and review of syllabus Analysis (2016 - 17)

				Perce	entage			
S. No.	Parameters	Strongly Agree	Agree	Neutral	Disagree	Strongly Disagree	Total	
1.	The learning objectives are clear and appropriate to the needs of the students.	61.29	25.81	0.00	09.68	03.22	100	
2.	The curriculum provides opportunity for the conducting project related activities and experiential learning.	22.58	16.13	0.00	19.35	41.94	100	
3.	The curriculum is balanced with regard to the theoretical and practical knowledge.	09.68	32.26	12.90	35.48	09.68	100	
4.	The contents of the curriculum are in tune with the UGC – NET/CSIR examination.	09.68	35.48	0.00	0.00	54.84	100	
5.	The curriculum development procedure needs improvement.	67.74	09.68	0.00	16.13	06.45	100	
6.	The learning outcomes of the curriculum are of global standard.	25.81	12.90	6.46	19.35	35.48	100	
7.	The curriculum is well organized and easy to follow.	64.52	19.35	0.00	16.13	0.00	100	
8.	It would be easy for a new instructor to teach this course.	70.97	29.03	0.00	0.00	0.00	100	
9.	The syllabus achieves the course outcome of each subject.	74.19	09.68	0.00	16.13	0.00	100	
	Total	406.46	190.32	19.36	132.25	151.61	900	
	Average (%)	45.16	21.15	2.15	14.69	16.85	100	

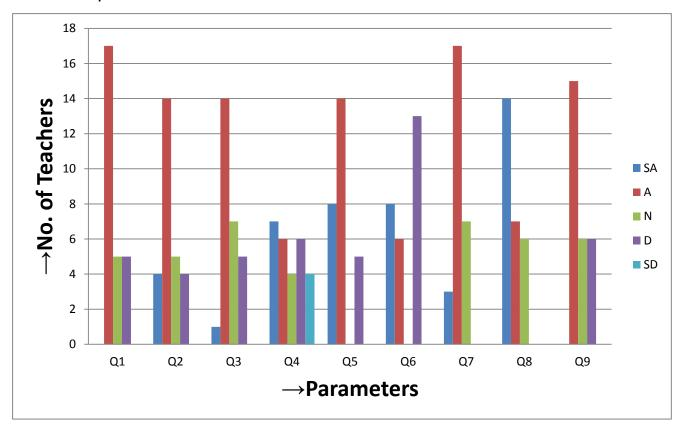
### Teacher's feedback on design and review of syllabus Analysis (2016 - 17)



### Teacher's feedback on design and review of syllabus Analysis (2017 - 18)

				Perc	entage				
S. No.	Parameters	Strongly Agree	Agree	Neutral	Disagree	Strongly Disagree	Total		
1.	The learning objectives are clear and appropriate to the needs of the students.	0.00	62.96	18.52	18.52	00	100		
2.	The curriculum provides opportunity for the conducting project related activities and experiential learning.	14.82	51.85	18.51	14.82	00	100		
3.	The curriculum is balanced with regard to the theoretical and practical knowledge.	03.70	51.85	25.93	18.52	00	100		
4.	The contents of the curriculum are in tune with the UGC – NET/CSIR examination.	25.92	22.22	14.82	22.22	14.82	100		
5.	The curriculum development procedure needs improvement.	29.63	51.85	0.00	18.52	0.00	100		
6.	The learning outcomes of the curriculum are of global standard.	29.63	22.22	0.00	48.15	0.00	100		
7.	The curriculum is well organized and easy to follow.	11.11	62.96	25.93	0.00	0.00	100		
8.	It would be easy for a new instructor to teach this course.	51.85	25.93	22.22	0.00	0.00	100		
9.	The syllabus achieves the course outcome of each subject.	0.00	55.56	22.22	22.22	0.00	100		
	Total		407.4	148.15	162.97	14.82	900		
	Average (%)	18.52	45.27	16.46	18.11	1.64	100		

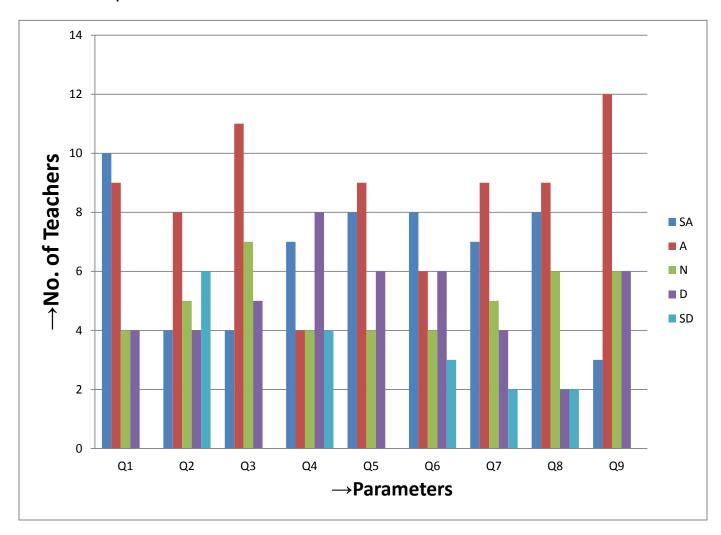
### Teacher's feedback on design and review of syllabus Analysis (2017 - 18)



### Teacher's feedback on design and review of syllabus Analysis (2018 - 19)

				Perc	entage		
S. No.	Parameters	Strongly Agree	Agree	Neutral	Disagree	Strongly Disagree	Total
1.	The learning objectives are clear and appropriate to the needs of the students.	40.74	33.33	11.11	14.82	0.00	100
2.	The curriculum provides opportunity for the conducting project related activities and experiential learning.	18.52	44.45	25.93	07.40	03.70	100
3.	The curriculum is balanced with regard to the theoretical and practical knowledge.	33.33	37.03	14.82	14.82	0.00	100
4.	The contents of the curriculum are in tune with the UGC – NET/CSIR examination.	25.92	40.74	14.82	03.70	14.82	100
5.	The curriculum development procedure needs improvement.	48.15	37.04	11.11	03.70	0.00	100
6.	The learning outcomes of the curriculum are of global standard.	11.11	33.33	22.22	14.82	18.52	100
7.	The curriculum is well organized and easy to follow.	37.04	33.33	18.52	03.71	07.40	100
8.	It would be easy for a new instructor to teach this course.	33.33	59.26	07.41	0.00	0.00	100
9.	The syllabus achieves the course outcome of each subject.	29.63	11.11	25.93	33.33	0.00	100
	Total	277.77	329.62	151.87	96.3	44.44	900
	Average (%)	30.87	36.63	16.87	10.7	4.93	100

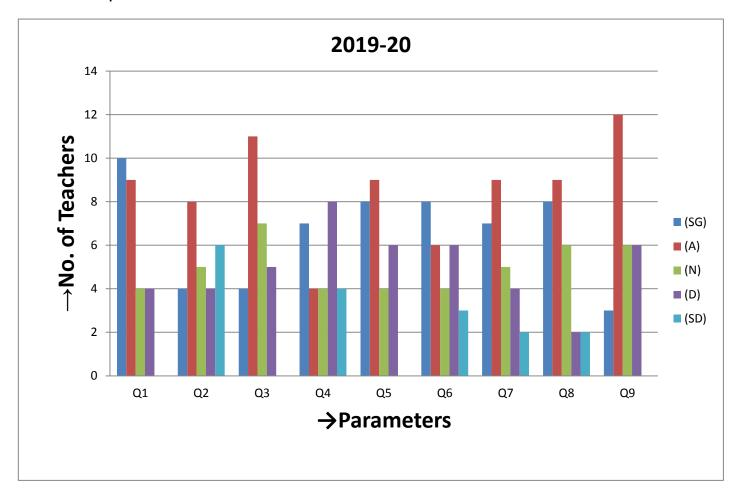
#### Teacher's feedback on design and review of syllabus Analysis (2018 - 19)



### Teacher's feedback on design and review of syllabus Analysis (2019 - 20)

			Percentage					
S. No.	Parameters	Strongly Agree	Agree	Neutral	Disagree	Strongly Disagree	Total	
1.	The learning objectives are clear and appropriate to the needs of the students.	37.03	33.33	14.82	14.82	0.00	100	
2.	The curriculum provides opportunity for the conducting project related activities and experiential learning.	14.82	29.62	18.52	14.82	22.22	100	
3.	The curriculum is balanced with regard to the theoretical and practical knowledge.	14.82	40.74	25.92	18.52	0.00	100	
4.	The contents of the curriculum are in tune with the UGC – NET/CSIR examination.	25.92	14.82	14.82	29.62	14.82	100	
5.	The curriculum development procedure needs improvement.	29.63	33.33	14.82	22.22	0.00	100	
6.	The learning outcomes of the curriculum are of global standard.	29.63	22.22	14.82	22.22	11.11	100	
7.	The curriculum is well organized and easy to follow.	25.93	33.33	18.52	14.82	07.40	100	
8.	It would be easy for a new instructor to teach this course.	29.63	33.33	22.22	07.41	07.41	100	
9.	The syllabus achieves the course outcome of each subject.	11.11	44.45	22.22	22.22	0.00	100	
	Total	218.52	285.17	166.68	166.67	62.96	900	
	Average (%)	24.28	31.69	18.52	18.52	6.99	100	

#### Teacher's feedback on design and review of syllabus Analysis (2019 - 20)



#### STUDENT FEEDBACK ON DESIGN & REVIEW OF SYLLABUS

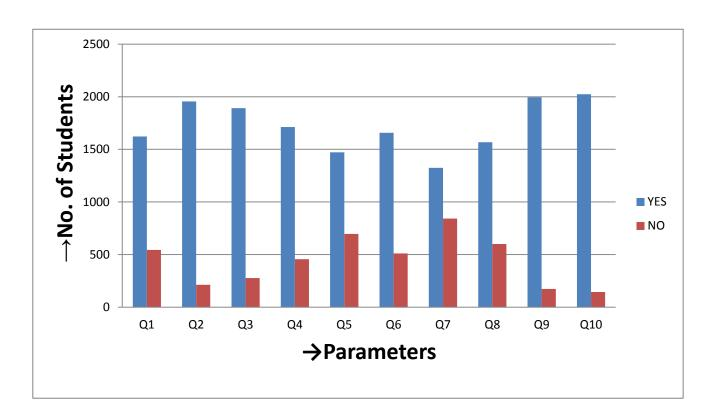
#### Criteria/Parameters.....

- 1. Are you satisfied with the present syllabus?
- 2. Do you expect some changes in the syllabus?
- 3. Do you feel that the syllabus is up to the mark?
- 4. Are you satisfied with the present course you have selected.
- 5. Do you get practical knowledge from the present syllabus?
- 6. Syllabus is job oriented.
- 7. Do you understand the purpose of the assigned materials in the course?
- 8. Does the course assignments (reading, assigned problems, lab work etc) facilitated your learning.
- 9. The course workload is manageable?
- 10. The study materials are easily available.

## Student's feedback on design and review of syllabus Analysis (2015 - 16)

S. No.	Parameters	Yes %	No %	Total %
1	Are you satisfied with the present syllabus?	74.86	25.14	100
2	Do you expect some changes in the syllabus?	90.17	09.83	100
3	Do you feel that the syllabus is up to the mark?	87.22	12.78	100
4	Are you satisfied with the present course you have selected.	78.97	21.03	100
5	Do you get practical knowledge from the present syllabus?	rom the present syllabus? 67.89		100
6	Syllabus is job oriented.	76.42		100
7	Do you understand the purpose of the assigned materials in the course?	61.11	38.89	100
8	Does the course assignments (reading, assigned problems, lab work etc.) facilitated your learning.	72.27	27.73	100
9	The course workload is manageable?	91.97	08.03	100
10	The study materials are easily available.	93.31	06.69	100
	Total	794.19	205.81	1000
	Average (%)	79.419	20.581	100

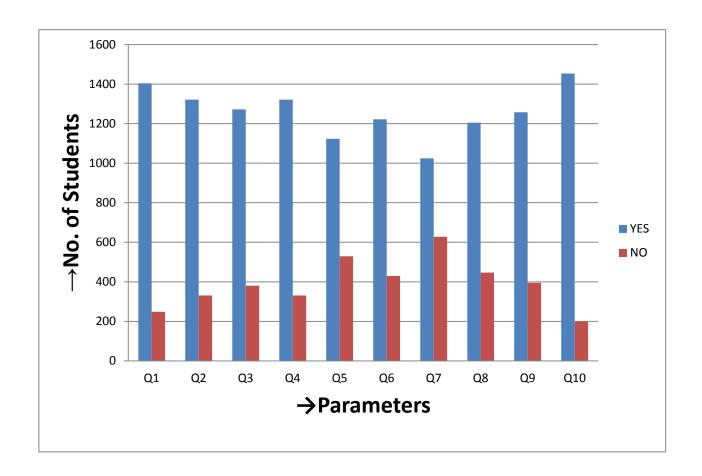
#### Student's feedback on design and review of syllabus Analysis (2015 - 16)



### Student's feedback on design and review of syllabus Analysis (2016 - 17)

S. No.	Parameters	Yes %	No %	Total %
1	Are you satisfied with the present syllabus?	84.98	15.02	100
2	Do you expect some changes in the syllabus?	79.96	20.04	100
3	Do you feel that the syllabus is up to the mark?	76.99	23.01	100
4	Are you satisfied with the present course you have selected.	80.14	19.86	100
5	Do you get practical knowledge from the present syllabus?	67.97	32.03	100
6	Syllabus is job oriented.	73.97	26.03	100
7	Do you understand the purpose of the assigned materials in the course?	61.98	38.02	100
8	Does the course assignments (reading, assigned problems, lab work etc.) facilitated your learning.	72.94	27.06	100
9	The course workload is manageable?	76.08	23.92	100
10	The study materials are easily available.	87.95	12.05	100
	Total	762.96	237.04	1000
	Average (%)	76.296	23.704	100

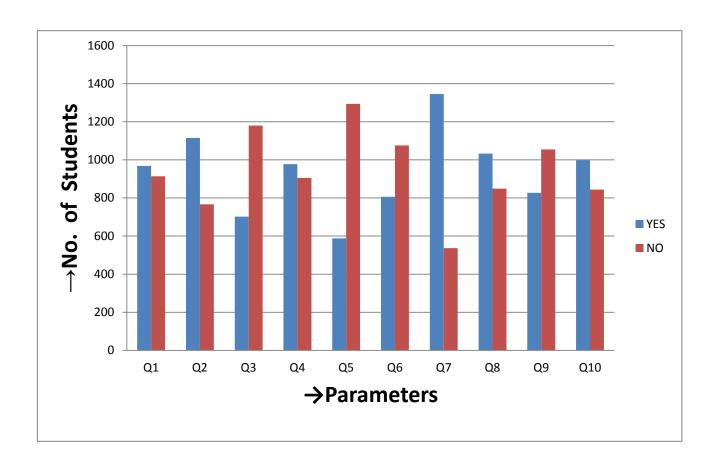
#### Student's feedback on design and review of syllabus Analysis (2016 - 17)



## Student's feedback on design and review of syllabus Analysis (2017-18)

S. No.	Parameters	Yes %	No %	Total %
1	Are you satisfied with the present syllabus?	51.44	48.56	100
2	Do you expect some changes in the syllabus?	59.24	40.76	100
3	Do you feel that the syllabus is up to the mark?	37.31	62.69	100
4	Are you satisfied with the present course you have selected.	51.92	48.08	100
5	Do you get practical knowledge from the present syllabus?	31.25	68.75	100
6	Syllabus is job oriented.	42.83	57.17	100
7	Do you understand the purpose of the assigned materials in the course?	71.46	28.54	100
8	Does the course assignments (reading, assigned problems, lab work etc.) facilitated your learning.	54.88	45.12	100
9	The course workload is manageable?	43.95	56.05	100
10	The study materials are easily available.	53.03	46.97	100
	Total	497.31	502.69	1000
	Average (%)	49.731	50.269	100

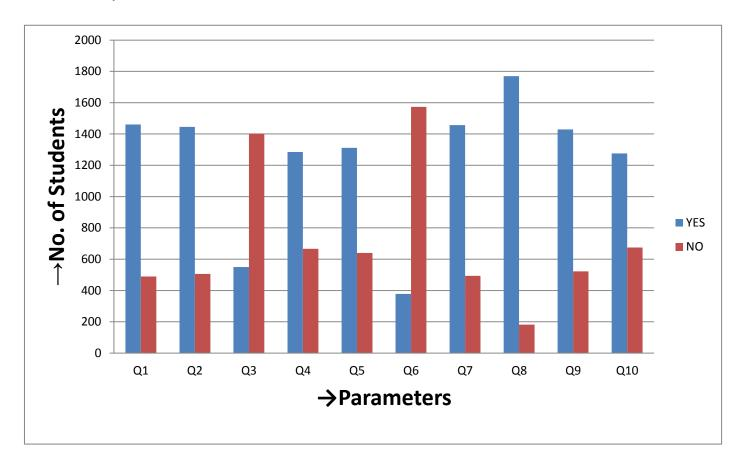
## Student's feedback on design and review of syllabus Analysis (2017-18)



## Student's feedback on design and review of syllabus Analysis (2018-19)

S. No.	Parameters	Yes %	No %	Total %
1	Are you satisfied with the present syllabus?	74.89	25.11	100
2	Do you expect some changes in the syllabus?	74.06	25.94	100
3	Do you feel that the syllabus is up to the mark?	28.2	71.8	100
4	Are you satisfied with the present course you have selected.	65.86	34.14	100
5	Do you get practical knowledge from the present syllabus?	67.2	32.8	100
6	Syllabus is job oriented.	19.37	80.63	100
7	Do you understand the purpose of the assigned materials in the course?	74.67	25.33	100
8	Does the course assignments (reading, assigned problems, lab work etc.) facilitated your learning.	90.68	9.32	100
9	The course workload is manageable?	73.25	26.75	100
10	The study materials are easily available.	65.41	34.59	100
	Total	633.59	366.41	1000
	Average (%)	63.359	36.641	100

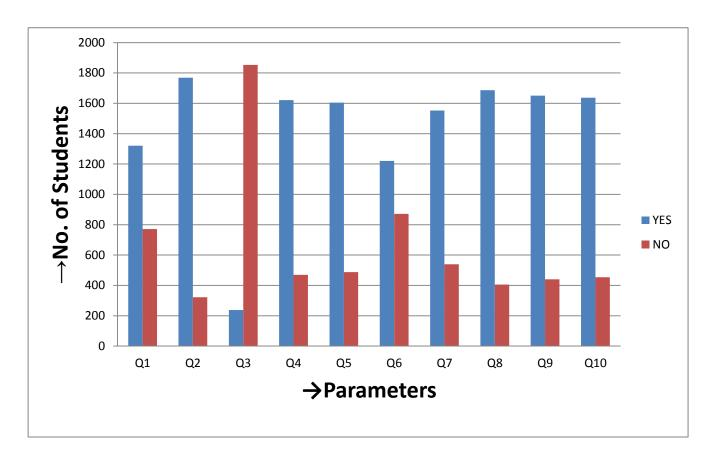
### Student's feedback on design and review of syllabus Analysis (2018-19)



## Student's feedback on design and review of syllabus Analysis (2019-20)

S. No.	Parameters	Yes %	No %	Total %
1	Are you satisfied with the present syllabus?	63.13	36.87	100
2	Do you expect some changes in the syllabus?	84.61	15.39	100
3	Do you feel that the syllabus is up to the mark?	11.38	88.62	100
4	Are you satisfied with the present course you have selected.	77.52	22.48	100
5	Do you get practical knowledge from the present syllabus?	76.71	23.29	100
6	Syllabus is job oriented.	58.34	41.66	100
7	Do you understand the purpose of the assigned materials in the course?	74.23	25.77	100
8	Does the course assignments (reading, assigned problems, lab work etc.) facilitated your learning.	80.64	19.36	100
9	The course workload is manageable?	78.96	21.04	100
10	The study materials are easily available.	78.29	21.71	100
	Total	683.81	316.19	1000
	Average (%)	68.381	31.619	100

### Student's feedback on design and review of syllabus Analysis (2019-20)



#### Alumni feedback on design and review of syllabus

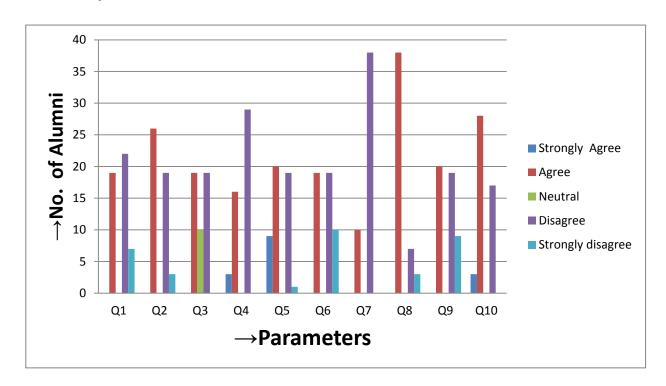
#### Criteria/Parameters.....

- 1. The curriculum design is suitable for meeting the overall development of students.
- 2. The curriculum is fulfilling the need of industry, sufficient to bridge the gap between industry standards/current global scenarios and academics.
- 3. The curriculum is suitable for employability in the present scenario.
- 4. The curriculum is suitable for employability in the present scenario.
- 5. The curriculum design is value based.
- 6. The curriculum is based on regional/national needs.
- 7. Sufficient reference material regarding curriculum is easily available.
- 8. Curriculum content is interesting.
- 9. Curriculum is fulfilling your expectations.
- 10. Syllabus updating is required.
- 11. Syllabus meets contemporary requirements.

## Alumni feedback on design and review of syllabus Analysis (2019-20)

				Perc	entage			
S. No.	Parameters	Strongly Agree	Agree	Neutral	Disagree	Strongly Disagree	Total	
1.	The curriculum design is suitable for meeting the overall development of students.	0.00	39.58	00.00	45.84	14.58	100	
2.	The curriculum is fulfilling the need of industry, sufficient to bridge the gap between industry standards/current global scenarios and academics.	00.00	54.17	00.00	39.58	6.25	100	
3.	The curriculum is suitable for employability in the present scenario.	00.00	39.58	20.84	39.58	00.00	100	
4.	The curriculum design is value based.	6.25	33.33	00.00	60.42	0.00	100	
5.	The curriculum is based on regional/national needs.	18.76	41.66	00.00	39.58	00.00	100	
6.	Sufficient reference material regarding curriculum is easily available.	00.00	39.58	00.00	39.58	20.84	100	
7.	Curriculum content is interesting.	00.00	20.83	00.00	79.17	00.00	100	
8.	Curriculum is fulfilling your expectations.	00.00	79.17	00.00	14.58	6.25	100	
9.	Syllabus updating is required.	00.00	41.66	00.00	39.58	18.76	100	
10.	Syllabus meets contemporary requirements.	6.25	58.33	00.00	35.42	00.00	100	
	Total		389.56	20.84	397.91	66.68	900	
	Average (%)	3.126	44.789	2.084	43.333	6.668	100	

## Alumni feedback on design and review of syllabus Analysis (2019-20)



#### STUDENT FEEDBACK ON COLLEGE INFRASTRUCTURE

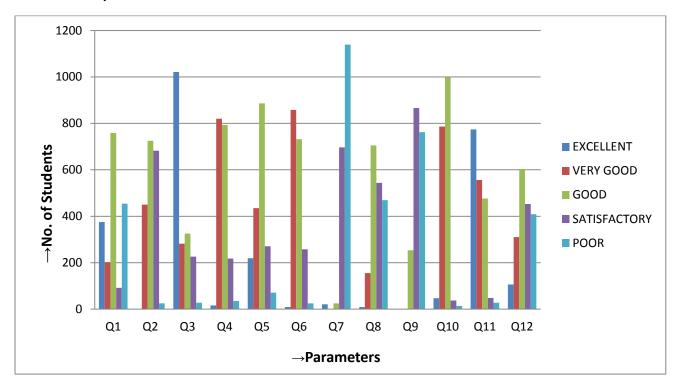
#### Criteria/Parameters.....

- 1. Library Facility
- 2. Department Library Facility
- 3. The level of Books in library according syllabus
- 4. Behavior of library staff
- 5. Sport facility
- 6. Behavior & support of sport officer
- 7. Drinking Water condition
- 8. Canteen condition
- 9. Toilet condition
- 10. Official Facility
- 11. Behavior of official staff
- 12. Wi-Fi facility

### STUDENT FEEDBACK ON COLLEGE INFRASTRUCTURE (2017-18)

				Perce	entage		
S. No.	Parameters	Excellent	Very Good	Good	Satisfactory	Poor	Total
1.	Library Facility	19.93	10.74	40.32	4.89	24.12	100
2.	Department Library Facility	0	23.92	38.52	36.23	1.33	100
3.	The level of Books in library according syllabus	54.26	14.98	17.27	12	1.49	100
4.	Behavior of library staff	0.85	43.58	42.13	11.59	1.85	100
5.	Sport facility	11.65	23.11	47.07	14.39	3.78	100
6.	Behavior & support of sport officer	0.49	45.59	38.89	13.7	1.33	100
7.	Drinking Water condition	1.11	0	1.32	37.04	60.53	100
8.	Canteen condition	0.47	8.24	37.46	28.9	24.93	100
9.	Toilet condition	0	0	13.49	46.03	40.48	100
10.	Official Facility	2.49	41.76	53.02	1.98	0.75	100
11.	Behavior of official staff	41.13	29.55	25.29	2.55	1.48	100
12.	Wi-Fi facility	5.63	16.47	32.09	24.07	21.74	100
	Total	138.01	257.94	386.87	233.37	183.81	1200
	Average (%)	11.50083	21.495	32.23917	19.4475	15.3175	100

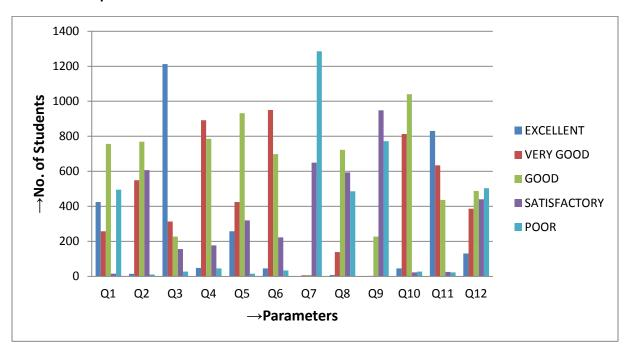
# STUDENT FEEDBACK ON COLLEGE INFRASTRUCTURE (2017-18)



### STUDENT FEEDBACK ON COLLEGE INFRASTRUCTURE (2018-19)

S. No.	Parameters	Percentage						
		Excellent	Very Good	Good	Satisfactory	Poor	Total	
1.	Library Facility	21.79	13.22	38.8	0.82	25.37	100	
2.	Department Library Facility	0.76	28.14	39.42	31.11	0.57	100	
3.	The level of Books in library according syllabus	62.13	16.09	11.68	8.04	2.06	100	
4.	Behavior of library staff	2.52	45.72	40.28	9.12	2.36	100	
5.	Sport facility	13.22	21.78	47.78	16.4	0.82	100	
6.	Behavior & support of sport officer	2.36	48.69	35.77	11.44	1.74	100	
7.	Drinking Water condition	0	0.35	0.46	33.32	65.87	100	
8.	Canteen condition	0.46	7.13	37.05	30.44	24.92	100	
9.	Toilet condition	0	0.16	11.68	48.59	39.57	100	
10.	Official Facility	2.35	41.67	53.37	1.18	1.43	100	
11.	Behavior of official staff	42.59	32.49	22.39	1.35	1.18	100	
12.	Wi-Fi facility	6.71	19.85	25.01	22.6	25.83	100	
Total		154.89	275.29	363.69	214.41	191.72	1200	
Average (%)		12.9075	22.940	30.3075	17.8675	15.97	100	

# STUDENT FEEDBACK ON COLLEGE INFRASTRUCTURE (2018-19)



### STUDENT FEEDBACK ON COLLEGE INFRASTRUCTURE (2019-20)

S. No.	Parameters	Percentage						
		Excellent	Very Good	Good	Satisfactory	Poor	Total	
1.	Library Facility	19.3	12.14	40.78	3.66	24.12	100	
2.	Department Library Facility	1.92	25.27	38.62	33.14	1.05	100	
3.	The level of Books in library							
	according syllabus	55.41	16.27	16.63	10.49	1.2	100	
4.	Behavior of library staff	4.28	38.64	44.86	10.06	2.16	100	
5.	Sport facility	12.81	21.9	46.96	15.69	2.64	100	
6.	Behavior & support of sport							
	officer	5.55	40.29	39.81	13.3	1.05	100	
7.	Drinking Water condition	0.96	1.34	1.1	33.76	62.84	100	
8.	Canteen condition	0.43	6.3	37.45	30.38	25.44	100	
9.	Toilet condition	1.25	1.44	13.54	45.69	38.08	100	
10.	Official Facility	2.59	41.5	49.15	4.65	2.11	100	
11.	Behavior of official staff	38.09	32.02	26.62	2.07	1.2	100	
12.	Wi-Fi facility	5.87	18.68	33.33	20.27	21.85	100	
	Total	148.46	255.79	388.85	223.16	183.74	1200	
	Average (%)		21.31583	32.40417	18.59667	15.31167	100	

## STUDENT FEEDBACK ON COLLEGE INFRASTRUCTURE (2019-20)

